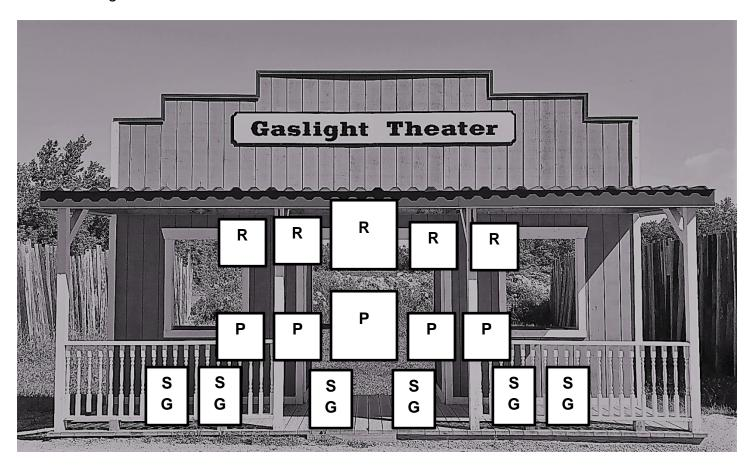
Stage 1 - The Gaslight Theater

This was Stage 12 at End of Trail 2021.



Ammunition and Staging:

Rifle – 10 rounds staged on either doorway shelf.

Pistols – 5 rounds each, holstered.

Shotgun – 6+ rounds, held in both hands.

Starting Position

Shooter starts at either left or right window.

Ready Line


"You tell 'em I'm comin', and Hell's comin' with me!"

At The Beep

Engage two shotguns targets (makeups from where engaged). Taking the shotgun with you, move to the center position. Shooter may engage the 2 center shotgun targets at that time, or stage shotgun for further use. With pistols and rifle (order is shooter's choice), engage their respective targets in a Paradise Pass sweep (*triple tap the center target, then engage the other 4 targets once each, then triple tap the center target*). When finished with the rifle and pistols, the shooter may engage the 2 center shotgun targets if they haven't already, then move to the remaining position and engage the last 2 shotgun targets.

Stage 2 - The Stoney Bottom Gazette

This was Stage 5 at End of Trail 2021



Ammunition and Staging:

Rifle – 10 rounds staged on left window shelf.

Pistols – 5 rounds each, holstered.

Shotgun – 4+ rounds, staged on right window shelf.

Starting Position

Shooter starts with hands on railing, in front of you.

Ready Line


"You're a daisy if you do!"

At The Beep

Move to the rifle and engage the 3 rifle targets in a Speed Stevens sweep (sweep the three targets from the same direction twice, then place 4 rounds on the center target). From the doorway, shoot the pistol targets using the same instructions for the rifle. Move to the shotgun and engage the 4 shotgun targets.

Stage 3 - The Saloon

This was stage 4 at End of Trail 2021



Ammunition and Staging:

Rifle – 10 rounds staged on window shelf.

Pistols – 5 rounds each, holstered.

Shotgun – 4+ rounds, staged on outhouse seat.

Starting Position

Shooter starts at outhouse, with one hand on each post.

Ready Line


"Say 'when'!"

At The Beep

Move into the outhouse and with the shotgun, engage the 4 shotgun target knockdowns. With rifle, through the window engage the 4 rifle targets in a "Hoot Sweep" (1 on 1, 2 on 2, 2 on 3, 2 on 2, 2 on 3, 1 on 4) starting on either end. Move to the right doorway and engage pistol targets with the same instructions as the rifle.

Stage 4 - The Bank

This was Stage 10 at EOT 2021.



Ammunition and Staging:

Rifle – 10 rounds staged on right window shelf.

Pistols – 5 rounds each, holstered.

Shotgun – 4+ rounds, staged on right window shelf_.

Starting Position

Shooter starts at left window with both hands on one side of window frame.

Ready Line


"I don't wanna kill ya, and you don't wanna be dead!"

At The Beep

With pistols, engage pistol targets in a Maxed Indiana Sweep (shoot the center target 4 times, then double tap sweep all three targets from either end). With rifle, engage the rifle targets with the same instructions as the pistols. With the shotgun, engage the 4 shotgun targets until down.

Stage 5 - The Hardware Store

This was Stage 8 at End of Trail 2021.



Ammunition and Staging:

Rifle – 10 +1 rounds staged on left window shelf. Buckaroos may load 11 in their rifle.

Pistols – 5 rounds each, holstered.

Shotgun – 4+ rounds, staged on right window.

Starting Position

Shooter starts at window, holding jail keys in hand.

Ready Line

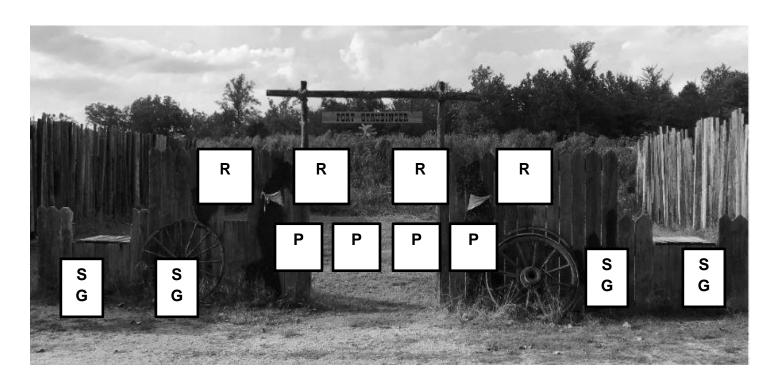
"I'm faster than you'll ever live to be!"

At The Beep

With pistols, engage the 4 pistol targets in a progressive sweep (1 on 1, 2 on 2, 3 on 3, 4 on 4) starting on the left. With rifle, through the window, continue the extended progressive sweep by placing 5 rounds on the fifth target and 6 rounds on the sixth target. Shooter may load the 11th rifle round any time after the beep. With shotgun, engage the 4 shotgun targets.

Stage 6 - Fort Staudinger

This was Stage 11 at End of Train 2021.



Ammunition and Staging:

Rifle – 10 rounds staged on the horse at the fort entrance.

Pistols – 5 rounds each, holstered.

Shotgun – 4+ rounds, staged on either left or right shelf.

Starting Position

Shooter starts at center position, both hands on horse.

Ready Line

"I've got two guns . . . one for each of ya."

At The Beep

Shoot the 4 pistol targets in a Dos Uno Sweep (Double tap each outside target, then single tap each inside target, then double tap each outside target. With the rifle, engage the rifle targets as per the pistol instructions. With the shotgun, engage the 4 shotgun targets, 2 from the left shelf and 2 from the right.